

BL1L series, ball-grid-array thin film delay lines

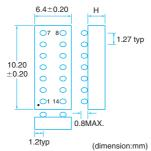


Now under development These delay lines offer the same excellent frequency performance as GL delay lines but come in a solder bump configuration that takes up less board space than the GL series. As with all of TFT s delay lines, these feature stripline conductors on ceramic for high speed, high stability performance.



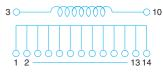
SPECIFICATIONS

Mechanical



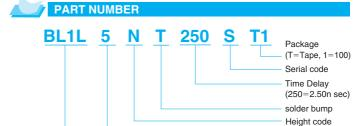
Time Delay	Н	Code
0.1~0.9n sec	1.70max	L
1.0~1.8n sec	2.30max	М
1.9~2.7n sec	2.80max	N
2.8~3.5n sec	2.90max	0

Equivalent circuit



Electrical

Туре	BL1L5
Time Delay	0.1~3.5n sec.(0.1n sec. Step)
Time Delay Tolerance	± 0.05 n sec.
Characteristic Impedance	$50{\pm}5\Omega$
Rated Current	100mA
DC Resistance	1.0 Ω /n sec. Max.
Insulation resistance	100Ω(DC50V)
Operating Tem. Range	−40~85°C
Storage Tem. Range	−55~125°C





GL1L/GL2L series, SOP(small outline package) thin film differential delay lines



Impedance
Part Code,
Number of elements

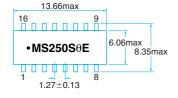
These delay lines offer the same excellent frequency performance as SIP delay lines but come in a gullwinged surface mount package. The differential SMT is useful for PECL application, and contains two identical transmission lines matched for the time delay. Featuring a stripline shielded construction, these parts offer very low EMI/RFI, and are ideal for high frequency/tight tolerance timing and deskew applications.

Equivalent circuit



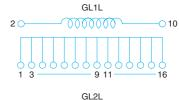
SPECIFICATIONS

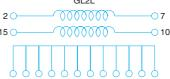
Mechanical





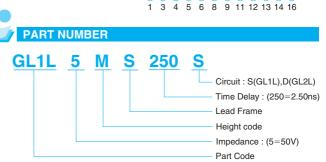
Time Delay	Н	Code
0.1~1.0ns	2.37max	L
1.1∼5.0ns	4.85max	М





Electrical

Туре	GL1L	GL2L
Time Delay	0.1~5.0ns(0.1ns step)	0.1~3.0ns(0.1ns step) 3.5~4.5ns(0.5ns step)
Time Delay Tolerance	±0.05ns	± 0.05 ns(0.1 \sim 2.9ns) -0.5/+0.1ns(3.0ns) ± 0.1 ns(3.5 \sim 4.5ns)
Temp. coefficient of Td	0~150ppm/°C	
Characteristic Impedance	50±5Ω 200ps/ns 100mA	
Rise/fall time		
Rated Currrent		
Operating Temperature	−25~85°C	





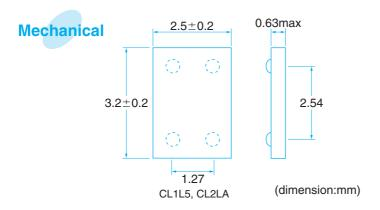


CL1L, CL2L series, surface-mount thin film delay lines

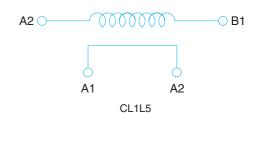
This series permits ultra-precision timing adjustment from 20 to 200 picoseconds with accuracy of \pm picoseconds for ultrahigh-speed signal processing applications. Differential delay line:CL2L

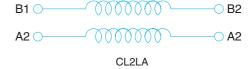


SPECIFICATIONS



Equivalent circuit





Electrical

Туре	CL1L5	CL2LA	
Time Delay	40~200ps(20ps step)		
Time Delay Tolerance	±10%		
Temp. coefficient of Td	±100ppm/°C		
Characteristic Impedance	$50\Omega\!\pm\!10\%$	100Ω±10%	
DC Resistance	$0.3\Omega(100$ ps or less) $3.0\Omega/$ ns max(100 ps以上)	1.0Ω Max.	
Insertion loss	0.5dB以下(at 0.75GHz)	0.5dB or less (at 1.0GHz)	
Rated Current	100mA		
Operating temperature −40°C~85°C		∼85°C	

S

PART NUMBER



